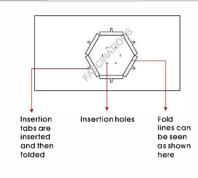


Imperial TIE Fighter "





G

16

0

22

23 27

23 23



Assembly tip:

Metal sheets

If needed, slightly twist tabs to hold parts together then untwist and bend them down for a nice finish



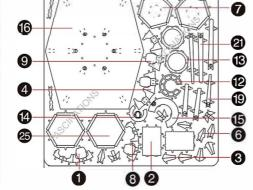
Recommended tools:

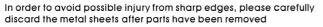
-Wire cutters: helpful for taking parts from the metal sheets.

-Tweezers or needle nose pliers:

24

26





Assembly Flow Chart

